

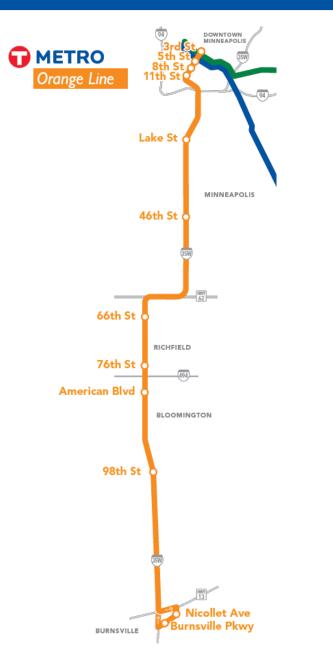


# METRO Orange Line Funding Commitment

Dakota County Regional Railroad Authority July 12, 2016







### **Regional Significance**

- Most heavily-traveled express bus corridor
  - 14,000 existing bus riders each weekday on 26 routes
  - Over 26,000 rides by 2040 w/ BRT
  - 210,000 cars a day
  - More than half of 35W riders are coming from south of the Minnesota River

#### • Who are Orange Line riders?

- Access to 30,000 suburban jobs
- Better serves all-day, evening, weekend markets
- Better serves non-downtown trips, especially to the 494 corridor



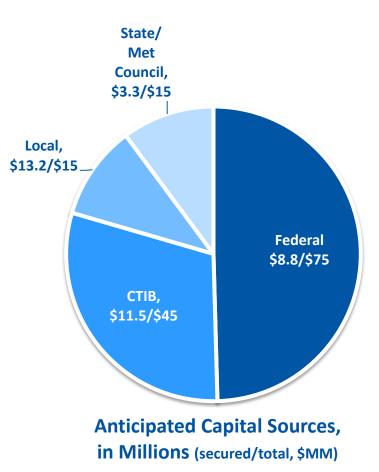
#### \$360M of Planned 35W MnDOT Work

- Coordinated construction with MnDOT to meet state law bridge replacement deadlines
- June 2017 letting date requires early 2017 construction agreement with MnDOT, prior to SSGA
- Estimated \$64M Orange Line scope in coordinated MnDOT construction
  - Includes 12<sup>th</sup> St ramp and Lake St Station and transit bridge, related work
- 2017 MnDOT work, Orange Line scope construction begins 2018
- Separate contracting adds complexity, delay, and cost



#### **Orange Line Project Funding Plan**

- Requesting DCRRA remaining commitment today- prerequisite for CTIB consideration
- Requesting CTIB full project funding commitment (\$45.2M) in August 2016
- Apply to Small Starts by Sept. 2, 2016 for inclusion in President's budget
  - Positive rating leads to FTA funding recommendation, match \$ key to rating
  - Recommendation helps secure needed LONP for joint construction w/ MnDOT
  - State share consequential by early 2017, but not needed for 9/2/16 FTA deadline





# Ð

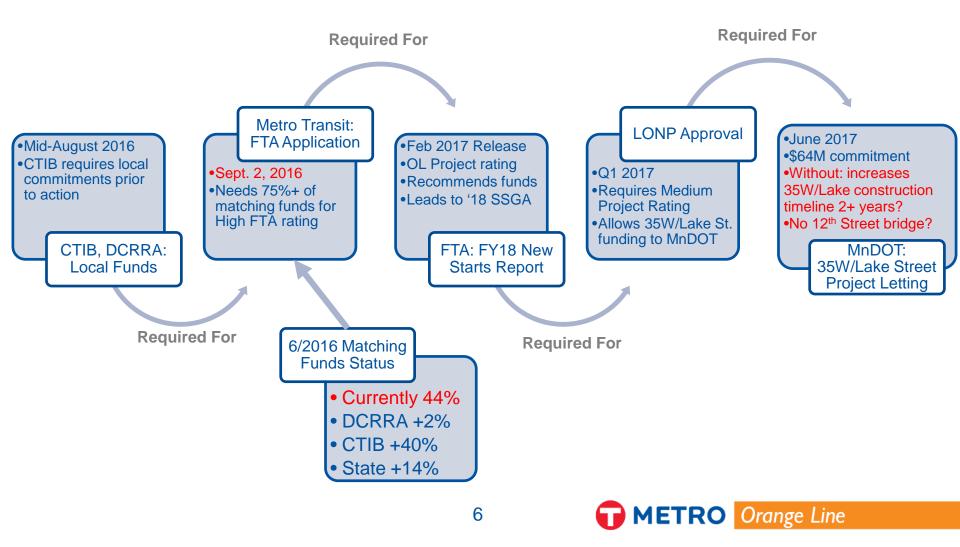
#### **Exploring Options for Orange Line Operating Plan**

- The O&M plan for Northstar could be one model for cost allocation
  - In Phase I, 2.8 miles (16%) of 17.39 mile Orange Line corridor operates within Dakota County
  - Corresponds to an 8.05% Dakota County share
- If plan shifts from the current 50/50 net cost split between CTIB and Met Council for O&M, any number of other models might be possible

O&M Funding party	Corridor length	Net Operating Cost Share	Est. Annual subsidy – low (2020 \$M)	Est. Annual subsidy – high (2020 \$M)		
СТІВ	84%	41.95%	\$2.1	\$3.2		
Dakota County	16%	8.05%	\$0.4	\$0.6		
Metro Council	100%	50%	\$2.5	\$3.8		
Assumed farebox %			40%	10%		



# Path to collaborative I-35W/Lake Street construction schedule requires funding progress prior to September 2 FTA deadline





#### **Project Schedule & Major Milestones**

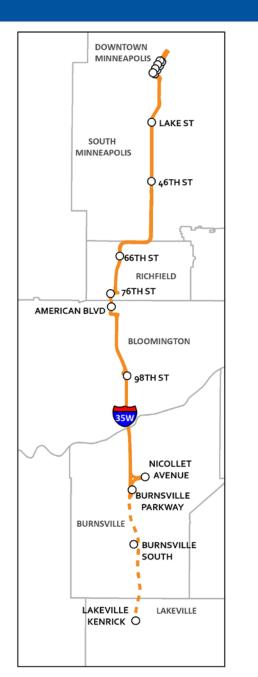
	2015	2016				2017			2018			2019					
	Q4	Q1	Q2	Q3	Q4	Q1	Q2	Q3	Q4	Q1	Q2	Q3	Q4	Q1	Q2	Q3	Q4
Environmental Work																	
PD & Engineering					30%	60%	90 %										
FTA Coordination				Pres. Budget		Rating	Negotia	te SSGA	Execut	e SSGA							
Construction											Сон	nstructio	on Activi	ties			
Revenue Service							-										

#### **Orange Line Extension Schedule**

- Regional solicitation application due July 15, selected Q1 2017
- Planning work begins 2016-2017
- Project Development and Engineering 2018-2019
- Construction 2020-2021



Ð



#### www.metrotransit.org/orangeline

Charles Carlson, Project Director charles.carlson@metrotransit.org 612-349-7639

